

#### **FINESTRA SURFACE**

# D93014

Height (mm): 145

GENERAL
Series: Finestra
Brand: Milan
Division: Design
Mounting Type: Surface
Mounting Location: Wall
Subcategory: Ambient
PHYSICAL
Shape: Rectangle
Length (mm): 620
Length (in): 24 <sup>7</sup> / <sub>16</sub>

Height (in): 5  $^{11}\!\!/_{16}$ Extension (mm): 45
Extension (in): 1  $^{3}\!\!/_{4}$ Light Distribution: Direct / Indirect

Weight (kg): 2.04
Weight (lbs): 4.5
Diffuser: White Opal Glass
Fixture Finish: SST
Fixture Material: Metal

ELECTRICAL

Number of Lamps: 2

Lamp Type: T5 Fluorescent

Bulb Included: Bulb Not Included

Total Output Wattage (W): 48

Max. Wattage Per Lamp (W): 24

Lamp Base: G5 Bi-pin

Dimming: Non-Dimmable

Input Voltage (V): 120

Lamp Voltage (V): 120


#### LED

#### OPTICAL

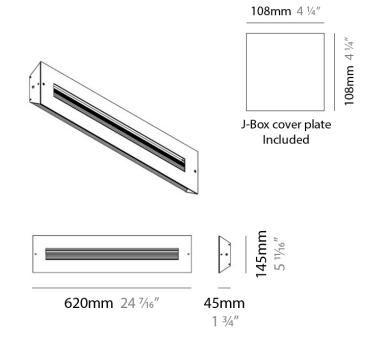
#### RATINGS AND CERTIFICATIONS

 $\underline{\hbox{Certified By: CSA Certified to UL and CSA Standards}}$ 

IP rating: IP20











#### **FINESTRA SURFACE**

# D93019

#### GENERAL

Series: Finestra Brand: Milan Division: Design Mounting Type: Surface Mounting Location: Wall Subcategory: Ambient

#### **PHYSICAL**

Shape: Rectangle

Length (mm): 254 Length (in): 10 Width (mm): 150 Width (in): 6 Height (mm): 145 Height (in): 5 11/16 Extension (mm): 45 Extension (in): 1 3/4 Weight (kg): 1.23

#### **ELECTRICAL**

Weight (lbs): 2.7 Fixture Material: Metal

Number of Lamps: 2 Lamp Type: LED Retrofit / Halogen Lamp Shape: T3 Bulb Included: Bulb Not Included Total Output Wattage (W): 28 / 150 Max. Wattage Per Lamp (W): 28 / 150 Lamp Base: RSC

Input Voltage (V): 120


#### LED

OPTICAL

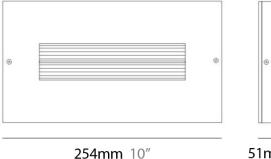
#### **RATINGS AND CERTIFICATIONS**


Certified By: CSA Certified to UL and CSA Standards

IP rating: IP20









51mm 2"





#### **FINESTRA SURFACE**

#### D93154

#### **GENERAL**

Series: Finestra
Brand: Milan
Division: Design
Mounting Type: Surface
Mounting Location: Wall
Subcategory: Ambient

#### **PHYSICAL**

Shape: Rectangle

Length (mm): 620

Length (in): 24 ½,6

Height (mm): 145

Height (in): 5 ½,6

Extension (mm): 45

Extension (in): 1 ¾,4

Light Distribution: Direct / Indirect

Weight (kg): 1.8

Weight (lbs): 4

Fixture Finish: WHI

Fixture Material: Metal

ELECTRICAL

Number of Lamps: 2

Lamp Type: T5 Fluorescent

Bulb Included: Bulb Not Included

Total Output Wattage (W): 48

Max. Wattage Per Lamp (W): 24

Lamp Base: G5 Bi-pin

Dimming: Non-Dimmable

Input Voltage (V): 120

Lamp Voltage (V): 120


#### LED

#### OPTICAL

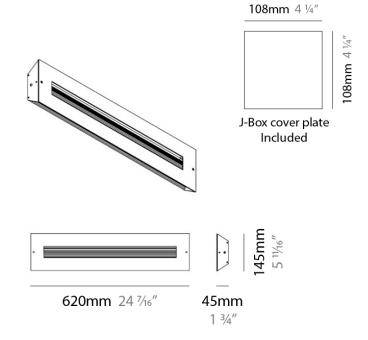
### RATINGS AND CERTIFICATIONS

Certified By: CSA Certified to UL and CSA Standards

IP rating: IP20









# **LEGEND**

<u></u>	floor-mounted	¥	pivotable	*	special LED (upon request) RGB, RGBW, tunable, gold+, meat+, art+, fashion+
7	wall and ceiling: recessed and surface mounted	C	rotating	0	warm dim / natural dimming LED
$\uparrow$	ceiling-mounted and wall-mounted	æ	illuminate tilted	0	rechargeable battery powered
$\rightarrow$	wall-mounted	T	color of suspension cable	- MAR	fixture with natural vivid LED (upon request)
Y	omni-directional light distribution	<b>↓</b>	length of suspension cable	CRI	color rendering index
	direct light distribution		reflector degree selection	(K)	color temperature
X	direct/indirect light distribution	S	super spot	(M)	lumen (luminous flux)
Y	indirect light distribution	*	lens	₩	efficacy (lumens per watt)
	asymmetric light distribution	8	lens pack	UGR	Unified Glare Rating (UGR) range from 5-40
	aura light distribution	0	shine ring	*	marine grade (AISI 316 stainless steel)
R	round wall or ceiling cut-out	0	integrated shine ring with diffuser	3	walk on
$\Box$	square wall or ceiling cut-out		free individual colors 01-29	<b>②</b>	drive on
4	the supplied jig specifies the cutout dimensions	Ċ	individual colors: 00 (free of charge), 01-25 (extra charge)	DSC	Dark Sky Compliance
<b>d</b> *.*	minimum distance (meters) lamp - object	•	luminaire part to be colored (F1)	Ġ	Americans with Disabilities Act (less than 4" off the wall located between 27"-84" from floor)
$\hat{\pm}$	recessed depth		luminaire part to be colored (F2)		lamp protected against explosion
<u></u>	ceiling thickness in mm		luminaire part to be colored (F3)		blown glass using traditional methods by master glass blower
1	ceiling thickness selection		luminaire part to be colored (F4)	<b>(</b> ∅)	acoustic material
	dimmable DP (phase), DV (0-10V), DD (dali), DS (step-dim)		luminaire part to be colored (F5)		protection class I, protection insulation
	included or excluded LED driver/transformer/ control gear		color of 3-circuit adaptor		protection class II, protection insulation
४	separately switchable	$\odot$	indirect diffuser		ETL Certified to UL and CSA Standards
<b>9</b>	sensor	0	direct diffuser	շ <b>⊕</b> ա	UL Certified to UL and CSA Standards
	remote control	$\oplus$	ball-proof (upon request)	<b>(1)</b>	CSA Certified to UL and CSA Standards
9	available upon request	0	accessory	<b>②</b>	Certified for North American Standards

## **IP RATING**

IP20	protected against ingress of solid bodies greater than 12.5mm (finger)					
IP33	protected against ingress of solid bodies greater than 2.5mm protected against sprays of water up to 60 degrees from the vertical (rain)					
IP40	protected against ingress of solid bodies greater than 1mm (wire) no protection against the ingress of moisture					
IP43	protected against ingress of solid bodies greater than 1mm (wire) protected against sprays of water up to 60 degrees from the vertical (rain)					
IP44	protected against ingress of solid bodies greater than 1mm (wire) protected against water splashed from all directions					
IP54	protected against limited ingress of dust (wet rooms/covered outdoor areas) protected against water splashed from all directions					
IP65	protected against ingress of dust protected against jets of water					
IP66	protected against ingress of dust protected against powerful jets of water or heavy seas					
IP67	protected against ingress of dust protected against immersion of water between 15cm - 1m for 30 minutes					
IP68	protected against ingress of dust protected against immersion of water under pressure for long periods					

# **IK RATING**

IK01	protected against $0.14$ joules impact (equivalent to $0.25$ kg mass dropped from $56$ mm above the surface)
IK02	protected against 0.2 joules impact (equivalent to 0.25kg mass dropped from 80mm above the surface)
IK03	protected against 0.35 joules impact (equivalent to 0.25kg mass dropped from 140mm above the surface)
IK04	protected against 0.5 joules impact (equivalent to 0.25kg mass dropped from 200mm above the surface)
IK05	protected against 0.7 joules impact (equivalent to 0.25kg mass dropped from 280mm above the surface)
IK06	protected against 1 joules impact (equivalent to 0.25kg mass dropped from 400mm above the surface)
IK07	protected against 2 joules impact (equivalent to 0.5kg mass dropped from 400mm above the surface) $$
IKOB	protected against 5 joules impact (equivalent to 1.7kg mass dropped from 300mm above the surface) $$
IK09	protected against 10 joules impact (equivalent to 5.0kg mass dropped from 200mm above the surface)
IK10	protected against 20 joules impact (equivalent to $5.0 kg$ mass dropped from $400 mm$ above the surface)